Shortaut to Cursine

Cursive Road to
Expressive Handwriting,
Fluent Reading,
Excellent Spelling,
High Comprehension, and
Enhanced Composition

Donald L. Potter www.donpotter.net

Author's Notes on Shortcut to Cursive

Work on Shortcut to Cursive was started on April 24, 2013. It was originally designed to be used to teach cursive in an expeditious and comprehensive manner to students new to the Odessa Christian School in Odessa, TX, where Mr. Potter is the Spanish Teacher, Reading Tutor, and Cursive Handwriting Specialist. Special attention was paid to all joining strokes so that the program would be comprehensive.

The Alphabet Letter String was created so that students could establish a daily practice of writing the alphabet from a to z to develop high levels of letter writing and letter identification fluency, which is the necessary preliminary to fluent reading and accurate spelling – and high-level comprehension.

Dr. Rob Rose's work with alphabet writing fluency was a primary motivation behind the work. Mr. Randy Nelson of Peterson Directed Handwriting has generously shared his knowledge of motor learning and cognitive development, as well as offering encouragement throughout the project. Special thanks to all my tutoring students who have helped me to refine this method into a true shortcut to fluent cursive.

This work is copyrighted by Mr. Donald L. Potter, but permission to reproduce it for non-commercial educational purposes is hereby granted by the author.

www.donpotter.net

Copyright April 24, 2013 Last Revision May 23, 2013

Let's practice writing in cursive. Trace and write more to fill the line. Say the sound while you trace each letter.	h
(Try closing your eyes when you write the last one.)	Lesson 1
a aa	
a aa aaa	
Trace and write more to fill the line. Say the sound while you trace each letter.	Lesson 2
(Try closing your eyes when you write the last one.)	Pr
ab ab	<i>30</i>
al al	
Trace and write more to fill the line.	
Say the sound while you trace each letter. (Try closing your eyes when you write the last one.)	Lesson
	C
cab cab	
alic. alic.	

Practice writing in cursive. Trace and write more to fill the line. Say the sound while you trace each letter.



Lesson	5



d dd dab	
	_
dad	• • •
bad	
rad	
alred	
Trace and write more to fill the line.	
Say the sound while you trace each letter.	
l ll	
be bee	
	_
bed	
bead	• •
rede	
	
deed	••
ace	
ebb	
	_
alredo	

Trace and write more to fill the line. Say the sound while you trace each letter.



Lesson 6





Trace and write more to fill the line. Say the sound while you trace each letter.

Lesson 8		e	SS	0	n	8
----------	--	---	----	---	---	---



Lesson 9



Practice writing in cursive. Trace and write more to fill the line. Say the sound while you trace each letter.

i ii
bia
hid
hide
il
j: f.
•
ice
dice
chief

fife	
abcdefghi	
Trace and write more to fill the line. Say the sound while you trace each letter.	Lesson 10
J JJ	•
jag	1
jig	U
jab	
jade	
abcdefghij	
Trace and write more to fill the line. Say the sound while you trace each letter.	Lesson 11
k kk	2
kid	R
back	
kick	
deck	
khaki	
- led olah i ik	



Trace and write more to fill the line. Say the sound while you trace each letter.

Lesson 12

L

l ll	
lad	
led	
lid	
black	
ρ	
bell	
	_
ball	
0.0	
flag	
ill	
bill	
glad	
	_
lake	•••••
lace	
lilac	•••••
	_
hail	•••••
eagle	
abcdelghijkl	
<i>U U U</i>	

Practice writing in cursive. Trace and write more to fill the line. Say the sound while you trace each letter.



Continued on the next page.



abcdefghijklmn



Trace and	write more	to fill the l	line.
Say the so	und while y	ou trace e	each letter.

000	 		
on	 		
mom	 	•••••	
of	 		
Off			
ok	 		
oh	 		
coal	 		
goad			
goal			
old	 		
hole	 •••••		
cob	 		
· p			
joke	 		

odd	
oil n · n	
foil	
hoe	
OCIAM.	
log	
local	
abcdefghijklmno	
Trace and write more to fill the line. Say the sound while you trace each letter.	
10 1010	Lesson 16
pan	10
pen	/
pig	
pond	
Lamp	
Continued on the next page	

Continued on the next page.

ρ .
lip
pill
$\cdot \rho \rho$
DIC
phone
prone
hope
NODE
mapped
Maggeta
plane
prone
opened
Delica
pal
abcdefghijklmnop

Trace and write more to fill the line.

Note: Q's are always followed by the letter u. You will get a chance to practice this in Lesson 21.



aaau	au		
0 0 0	0		
	$\rho \cdot \cdot \rho \rho$	<u> </u>	
arcalla	MARKY	nnopa	
00_			





r rr
ran
ρ
brand
arama.
grand
\mathcal{O} . \mathcal{O}
friend
<u></u>
$\mathcal{L}\mathcal{L}\mathcal{L}$
rag
100g
0 0 1
bright
N°WYW
red
for
LOC
\mathcal{O}
lrom
from
n /
hard
projector
MANULTOT.
1
<i>0.</i> ነ
20000
አስፈለ
0
abcdefghijklmnopgr
M COSTO POR CONTRACTOR OF CONT



1
4
4

sad
sadness
mass
lost
glass
labs
0.0
flags
abcdefghijklmnopgrs

Lesson 20

t

Trace and write more to fill the line. Say the sound while you trace each letter.

	
t tt	
+	
tan	
+	
tape	
<u>+</u>	
past	
	
potter	
1	
$+\rho$	
OMER	

fit		
bright		
get		
giant		
taste		
tattle		
debt		
ghost		
projector		
abcdefghijklmr	ropgrst	
		Lesson 21
Trace and write more to fill the line. Say the sound while you trace each lette	er.	
		M
wp		
but		
rubber		
putter		
tube	Continued on the next page.	

Shortcut to Cursive

blue
outside
NSL
bud
suit
judge
guard
guick
quack
quit
quiet
unplugged
abcdefghijklmnopgrstu
Trace and write more to fill the line. Say the sound while you trace each letter.
vat



2/	

Nan

love	
vine	 -
valve	
velvet	
vote	- -
abcdefghijklmnopgrstur	_ _
Trace and write more to fill the line. Say the sound while you trace each letter.	Lesson 23
W WW WW	
we	
wet	_ _
win	
walk	_ _
write	— —
cows	_ _
SAW	- -
Was	— —
laum.	-

Shortcut to Cursive

Continued on the next page.

woke	
works	
MOURS	
strewn	
what	
swinging	
whole	
abcdefghijklmnop	grstuvw
700 T 00 00	grstuvw

Trace and write more to fill the line. Say the sound while you trace each letter.

N

N NN		
an		
anes		
tax		
taxes		
wax		
waxe	٥	
box		
boxes		



MO				
	P			
NW	yı			
$ \rho$	/	$\cdot \rho \rho$		
avco	lefany	<u>iklmi</u>	rop	
	000		/	

Trace and write more to fill the line.

Say the sound while you trace each letter.



jazz zoo zebra lazy crazy buzz puzzle cozy zucchini zephyr	
crazy buzz puzzle cozy zucchini	
crazy buzz puzzle cozy zucchini	
crazy buzz puzzle cozy zucchini	0 00
crazy buzz puzzle cozy zucchini	
crazy buzz puzzle cozy zucchini	
crazy buzz puzzle cozy zucchini	0 00
crazy buzz puzzle cozy zucchini	200
crazy buzz puzzle cozy zucchini	/200
crazy buzz puzzle cozy zucchini	<u> </u>
crazy buzz puzzle cozy zucchini	DEKTA.
crazy buzz puzzle cozy zucchini	7200 000
crazy buzz puzzle cozy zucchini	0
crazy buzz puzzle cozy zucchini	LODAL
puzzle cozy zucchini	
puzzle cozy zucchini	
puzzle cozy zucchini	KRANI
puzzle cozy zucchini	
puzzle cozy zucchini	
puzzie cozy zucchini	WUZZ
puzzie cozy zucchini	
0	
0	
0	
0	
0	<u> </u>
0	
0	AUCCHIMI
zephyr	
zephyr	<u> </u>
	ρεκολητη.

alred	elahijkly	nmon.	
grsti	wwxyz		

Shortcut to Cursive



21



Practice

Trace and copy the names to practice capital letters.

Capital Letters

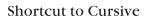
a Albert Anna
B Beatrice Benny
C'Cathy Carmen
D'Ennis Donald
E Erica Esther
F Fred Francis
L'Heorge Leorgia
H Helen Henry





R Rita Ron
S Sarah Shawn
T Terry Troy
U Unice
V Victor Valorie
W Walter Wilma
X Xavier
Y Yolanda Young
2 Zack Zeke

Trace and write more to fill the line.	
Downcurve:	
	············
<u> </u>	
C	
d	
<u> </u>	
g	
Overcurve:	
m	
M	
<i>O</i>	
NL	
7	Continued on the next page.



Undercurve:

Pr	 		
<i></i>	 		
2	 		
<u>///</u>			
L	 	• • • • • • • • • • • • • • • • • • • •	
8			
h	 		
i	 		
j	 		
k	 		
L_	 		
p	 		
1	 		
Δ	 		
工	 		
M	 		
W	 		
N	 		
12	 		
U			

Midline Joining Strokes: Continued on the next page.

Shortcut to Cursive

ob	
ОС	
od	
of	
og	
oh_	
OJ.	
ok	
sol	
om	
on	
00	
ор	
or	
01	
ot.	
OV	
Οχ	

oy	
02	
11171	
wa we	
•	
<i>W</i> C	
Mo	
wr	
wn	
Na	
Ne	
Ni	
NO	
NU	
NY	

Below Line Joining Strokes:

-	 	 ; ; ;	
10	 	 	
•			
je	 	 	
• • •	 	 	
JC_			
10	 	 	
ill	 	 	•••••
0			
ga	 	 	
<u>U</u>	 	 	
ge_	 	 	
ai	 	 	
yc_	 		
aa	 •••••	 	•••••
0			
gu	 	 	
0			
gl		 	
<u>U</u>	 	 	
gr	 	 	
y	 	 	

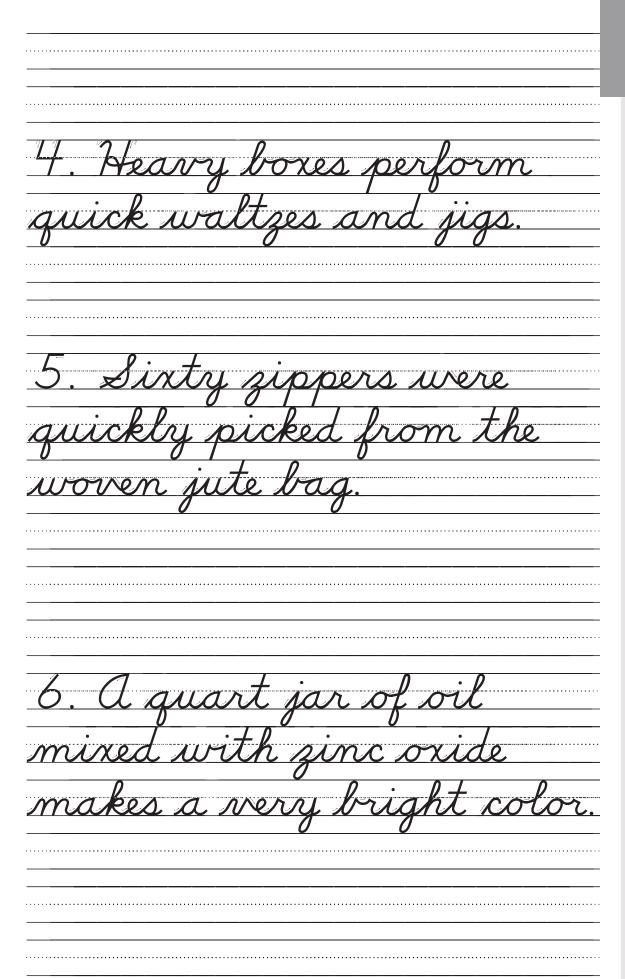
$\alpha \alpha$	
gg	
00	
\mathcal{L}	
KINL	
7	
U	
010	
IUU	
<i></i>	
•	
$\rho I I$	
//	
<u> </u>	
010	
1 yr	
()	
NIA	
()	
NIAL	
go	
0	
N(A).	
990	
0	
\mathcal{O}	
~~~ <i>y</i> ~~~~~~~~~~	
IUIC .	
7	
U	
$\Lambda \Lambda$	
1200	
()	
10	
140	
U	
•	
NA.	
120	
U	
1215	
7	
<u>U</u>	
0.11	
1216	
1	
<i>U</i>	
001	
1210	
UU	
$\Lambda$ $\Lambda$	
1212	

Shortcut to Cursive

Pangrams:

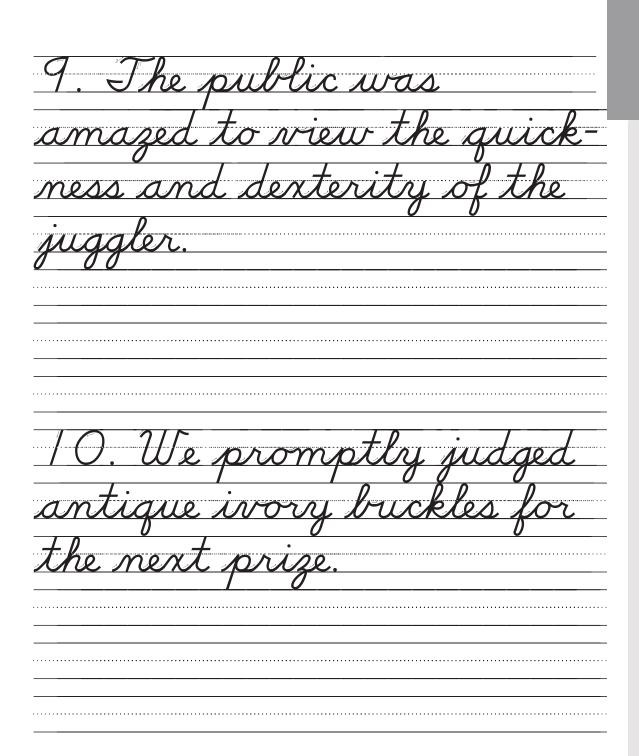
			<del></del>	
Pana	rams a	no som	tom ron	
i sus regi				
+ -	ining a	-PP + P	1++	
CONCA	wrwng z	M MU	, MINUIN	_
$\rho + \rho$	$\rho$	$\rho$ $+$		
of the	alpha	rel.		
<u> </u>	/			
27	· ·	0 0	0	
/ . Un	he quick	e brou	mlox	
	0		,0	
141 m 10	s over	a Kapp	ı doa	
pasti opa		<del>X 960325 C</del>	<del>g 3030 gg.</del>	
		00	0 /	
2. Hx	ru quix	klud	alt	
	0	0	0	
M m n	ima nolo	711		
	10 1 cg 1200	<i>.</i>		
_				
2 $7$	<i>[ ]</i> :	<i>[</i> :	•	

3. The five boxing wizrds jump quickly.





7. The job requires extra
pluck and zeal from every
young wage earner.
8. Crazy Fredericka
bought many very
exquisite opal jeurels.



### **CURSIVE REFERENCE CHART**

aa Bh Cc Dd. E FL LIG Hh eli Ji Kk Ll Mm Mn Oo Pp 29 Rr Ss Tt Uu Un Ww Xx Yy Zz